Figure 1 Sex of attended juveniles

Sex of attended juveniles				
М		51		
F		11		

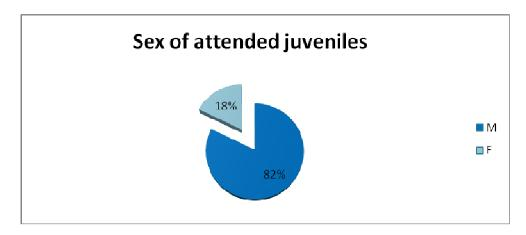


Figure 2 Age of attended juveniles

Age of attended				
juveniles				
	Number			
Age	of minors			
9	2			
10	2			
11	3			
12	4			
13	11			
14	6			
15	6			
16	14			
17	5			
19	1			
Unknown	7			

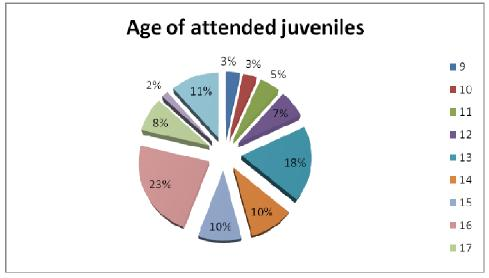


Figure 3 Reason for admission into the information point

Reason for admission into the				
information point				
Consumption of alcohol, vandalism,				
theft, violence, vagrancy, drugs	17			
Juvenile at risk	8			
Theft	6			
Vagrancy, theft	6			
Vandalism, theft	13			
Theft	6			
Violence	6			

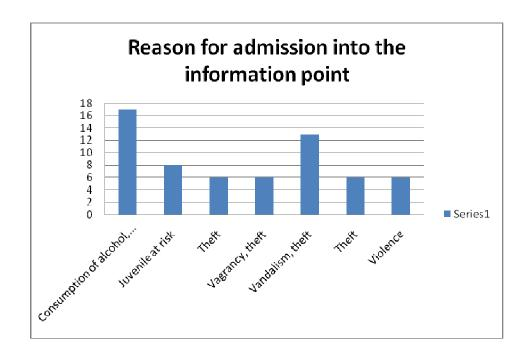


Figure 4 Are juveniles still attending school?

Are juveniles still attending school?				
Yes	19			
No	43			

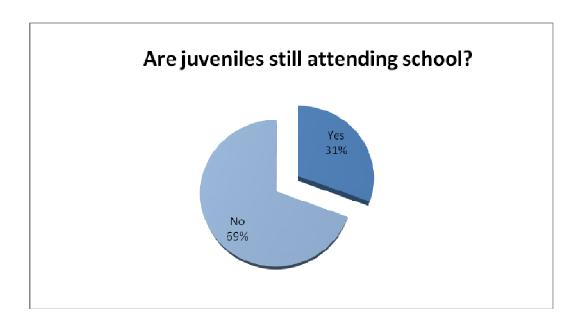


Figure 5 Where did the juvenile/ family receive information from?

Where did the juvenile/ family receive information from?		
Project street Unit	43	
Community	3	
Tutor	6	
Project home visit/ hearing	5	
Police Unit	3	
Project psychologist/sociologist	1	

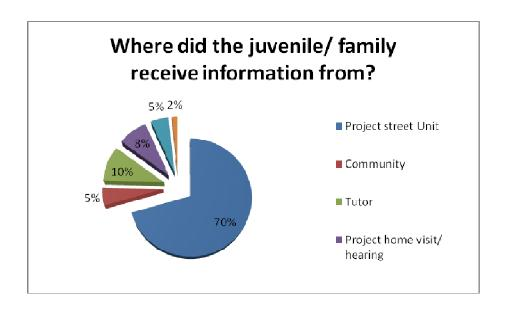


Figure 6 Children who have lost parents

Children who have lost parents		
Motherless	5	
Fatherless	8	
Orphans	11	
Children with both parents	38	

